ZF 45 IV

TECHNICAL DATA SHEET

ZF 45 SERIESPRODUCT DETAILS



Description

- Reverse reduction marine transmission with hydraulically actuated multi-disc clutches
- Vee-Drive unit suitable for ski-boat application
- Suitable for high performance applications skiboats and waterjets.
- Fully works tested, reliable and simple to install
- Design, manufacture and quality control standards comply with ISO 9001
- Compatible with all types of engines and propulsion systems, including waterjets and surface- piercing propellers, as applicable
- Max input torque and power can not be transmitted when shifting lever is in position «B». «B» position in used only for reverse operation during docking and low speed maneuvering
- Only for single-engine application

Features

- Lightweight and robust aluminum alloy casing (sea water resistant)
- Case hardened and precisely ground gear teeth for long life and smooth running
- Output shaft thrust bearing designed to take maximum propeller thrust astern and ahead
- B/W connection integrated with casing
- Smooth and reliable hydraulic shifting with control lever for attachment of push-pull cable
- The reversible oil pump makes the gearbox suitable for use with right hand or left hand rotation engine
- Replaceable oil filter
- ZF 45 IV is created by the summary of ZF 45C (FORE) with a Vee-drive unit (AFT). The FORE part needs an optional oil
 cooler, meanwhile the AFT part has an Integrated Oil Cooler
- Total oil content is 3 liters: TWO (2) liters in the FORE part, and only ONE (1) in the AFT part (Vee-drive unit)



ZF 45 IV

RATINGS

Rat	Power Factor			Inp	ut Powe	er Capa	city		Max.	Max.	Max.	
'A' Pos	'B' Pos	kW/RPM	hp/RPM	kW	hp	kW	hp	kW	hp	kW	hp	RPM
Pleasure Duty - Diesel ¹				2800 RPM		3300 RPM		3800 RPM				
1.207	1.244	0.0555	0.0744	155	208	183	246	211	283	305	409	5500
1.462	1.507	0.0555	0.0744	155	208	183	246	211	283	305	409	5500
Pleasure Duty - Gas	Pleasure Duty - Gasoline ¹					3300 RPM		3800 RPM				
1.207	1.244	0.0555	0.0744	155	208	183	246	211	283	305	409	5500
1.462	1.507	0.0555	0.0744	155	208	183	246	211	283	305	409	5500
Light Duty - Diesel ¹					2800 RPM		3300 RPM		3800 RPM			
1.207	1.244	0.0414	0.0555	116	155	137	183	157	211	228	305	5500
1.462	1.507	0.0414	0.0555	116	155	137	183	157	211	228	305	5500

^{*} Special Order Ratio

'A' Pos: Continuous running position

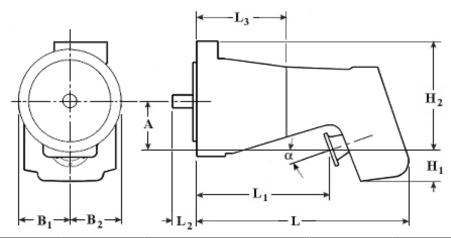
'B' Pos: Reverse position

Footnotes:

¹ For ZF 45 C, ZF 45 IV, ZF 45-1 IV, ZF 48 IV and ZF 63 C - Full power in 'A' POS only, 'B' POS for docking and low speed.

ZF 45 IV

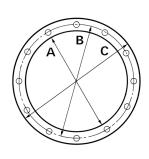
DIMENSIONS



А	B1	B2	H1	H2	LO	L1	L2				
Millimeter (mm)											
126.0	131.0	0 136.0 83.0 308.5 554.0 348.0 64.5									
Inch (in)											
4.96	5.16	6 5.35 3.27 12.15 21.81 13.7 2.54									
Angle (Angle (°) Weight (kg) Weight (lb) Amount of Oil (l) Amount of Oil (qt)										
20		47	1(04	3.0		3.2				

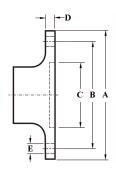
BELL HOUSING DIMENSIONS

	А		В		С		L3		Bolt Holes		
Name									No.	Diameter	
	mm	in	mm	in	mm	in	mm	in	INO.	mm	in
SAE 3	409.58	16.13	428.63	16.88	450.85	17.75	11.0	0.43	12	10.32	0.41
SAE 4	361.95	14.25	381.0	15.0	403.23	15.88			12	10.32	0.41
B/W							218.8	8.61			
Volvo D4-D6											
Volvo 30-40											
Yanmar 4LH-4JH											



OUTPUT FLANGE DIMENSIONS

	٨			R		C		D		Bolt Holes			
		1		,			U .		No.	Diameter (E)			
	mm	in	mm	in	mm	in	mm	in	INO.	mm	in		
Ī	101.6	4.0	82.5	3.25	63.5	2.5	10.0	0.39	4	11.5	0.45		



GENERAL INFORMATION

Duty Definitions

Pleasure Duty

Highly intermittent operation with very large variations in engine speed and power.

Average engine operating hours limit: 500 hours/year 300 hours/year for mechanical gearboxes

Typical hull forms: Planing

Applications: Private, non-commercial, non-charter leisure activities, no racing

Light Duty

Intermittent operation with large variations in engine speed and power.

Average engine operating hours limit: 2500 hours/year (for hydraulic transmissions smaller than ZF 2000 series, 2000 hours/year)

Typical hull forms: Planing and semi-displacement

Typical applications: Private and charter, sport/leisure activities, naval and police activities

Medium Duty

Intermittent operation with some variations in engine speed and power.

4000 hours/year

Average engine operating hours limit: (for hydraulic transmissions smaller than ZF 2000 series and workboat ZF W2700 series, 3500

hours/year)

Typical hull forms: Semi-displacement and displacement

Typical applications: Charter and commercial craft (example: crew boats), and naval and police activities

Continuous Duty

Continuous operation with little or no variations in engine speed and power.

Average engine operating hours limit: Unlimited Typical hull forms: Unsplacement

Typical applications: Heavy duty commercial vessels

Technical Notes

Duty Ratings

Ratings apply to marine diesel engines at the indicated speeds. At other engine speeds, the respective power capacity (kW) of the transmission can be obtained by multiplying the Power/Speed ratio by the speed. Approximate conversion factors:

- 1 kW = 1.36 metric hp
- 1 kW = 1.34 U.S. hp (SAE)
- 1 U.S. hp = 1.014 metric hp
- 1 Nm = 0.74 lb.ft.
- 1 Kg = 0.454 lb

Ratings apply to right hand turning engines, i.e. engines having counterclockwise rotating flywheels when viewing the flywheel end of the engine. These ratings allow full power through forward and reverse gear trains, unless otherwise stated. Contact your nearest ZF Sales and Service office for ratings applicable to gas turbines, as well as left hand turning engines, and marine transmissions for large horsepower capacity engines. Ratings apply to marine transmissions currently in production or in development and are subject to change without prior notice

NOTE: The maximum rated input power must not be exceeded (see respective ratings in the technical data sheets).

Safe Operating Notice

The safe operation of ZF products depends upon adherence to technical data presented in our brochures. Safe operation also depends upon proper installation, operation and routine maintenance and inspection under prevailing conditions and recommendations set forth by ZF. Damage to transmission caused by repeated or continous emergency manoeuvres or abnormal operation is not covered under warranty. It is the responsibility of users and not ZF to provide and install guards and safety devices, which may be required by recognized safety standards of the respective country (e.g. for U.S.A. - the Occupational Safety Act of 1970 and its subsequent provisions).

Monitoring Notice

The safe operation of ZF products depends upon adherence to ZF monitoring recommendations presented in our operating manuals, etc. It is the responsibility of users and not ZF to provide and install monitoring devices and safety interlock systems as may be deemed prudent by ZF. Consult ZF for details and recommendations.

Survey Society Classification

In most cases, the maximum medium and continous duty ratings permitted by ZF are accepted in full by major classification societies. If classification is required, contact ZF regarding proper procedures (also for yacht service and ice classifications service).

Dimensions and Weights

Dimensions and weights refer to transmissions with bell housing (where appropriate) but excluding options such as: trolling valves, power take-offs, propeller shaft companion flanges, torsional couplings etc.

Torsional Vibration and Torsional Couplings

The responsibility for ensuring torsional vibration compatibility rests with the overall propulsion system integration responsible party. Compatibility check of torsional vibration must include excitations induced by engine governor. ZF cannot accept any liability for gearbox noise or for damage to the gearbox, the flexible coupling or to other parts of the drive unit caused by torsional vibrations. Contact ZF for further information and assistance.

For single engine powered boats, where loss of propulsion can result in loss of control, ZF recommends the use of a torsional limit stop. It is the buyer's responsibility to specify this option. ZF cannot accept any liability for personal injury, loss of life or damage or loss of property due to the failure of the buyer to specify a torsional limit stop.

ZF selects torsional couplings on the basis of nominal input torque at commonly rated engine speeds. Consult ZF for details concerning speed limits of standard offered torsional couplings, which can be below transmission limits. Special torsional couplings may be required for Survey Society requirements.